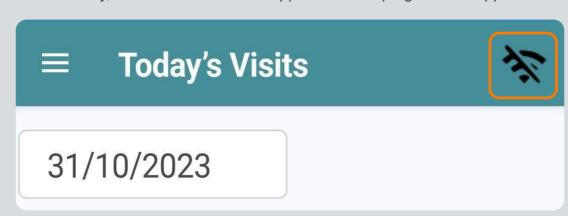
## **OFFLINE MODE**

#### What is Offline Mode?

Offline Mode lets you complete tasks in the app without an internet connection.

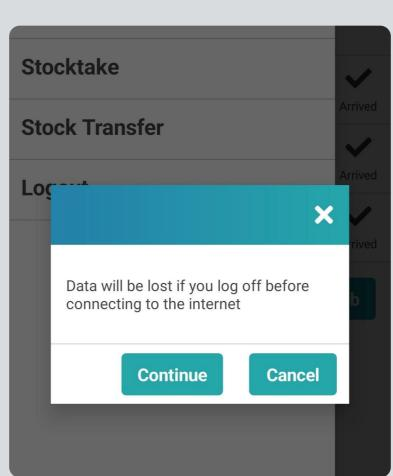
#### **Indication of Offline Mode**

If you lose connectivity, an indication icon will appear in the top right of the app.



### **Using the App while Offline**

If you see this icon, you can still complete visits scheduled for your route. The information will be submitted once you regain connectivity. You can also perform Stocktakes and Stock Transfers in offline mode.

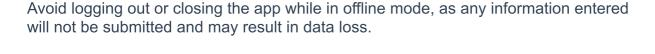


If you select "Logout" while in offline mode, you'll get a prompt warning that logging off will result in data loss. Choose '**Continue**' to log out and lose data, or '**Cancel**' to remain logged in.

## **Prompt Notifications**

In offline mode, you will still receive prompts related to your visits.

## Quick Tip





# Visit Added Notification

In offline mode, you won't receive notifications for new visits added to your route.

# Regaining Connectivity

When your app regains connectivity, a loading screen will appear as it syncs with the web, submits information, and updates to ensure the latest data. Do not close the app during this process, as it will interrupt synchronization.

