

ALU SHADE


Color Coated Aluminium Roofing

Roofing Trends Redefined

AluShade Redefines Modern Roofing Trends and Aesthetics.

Sustainable Living with AluShade





CHOOSE ALUSHADE, WHERE ROOFS TRANSFORM INTO CANVASES, AND LIVING SPACES REACH NEW HEIGHTS.



Welcome to **AluShade**, the latest innovation from **Masters India**, a brand synonymous with quality and innovation since 1999.

AluShade goes beyond roofing; it symbolizes our dedication to **reshaping** living spaces with elegance and durability. In an era where roofs make architectural statements, AluShade is our testament to craftsmanship and sustainable living.

Discover meticulously crafted roofing solutions at **AluShade**, **ranging** from **classic to modern** designs. Each roof reflects our relentless **pursuit of excellence**, ensuring **structural integrity** and a seamless blend with contemporary aesthetics.

Our heartfelt thanks to partners and clients for trusting us—the driving force behind our journey.









ALUSHADE - CRAFTING MODERN ROOFTOPS

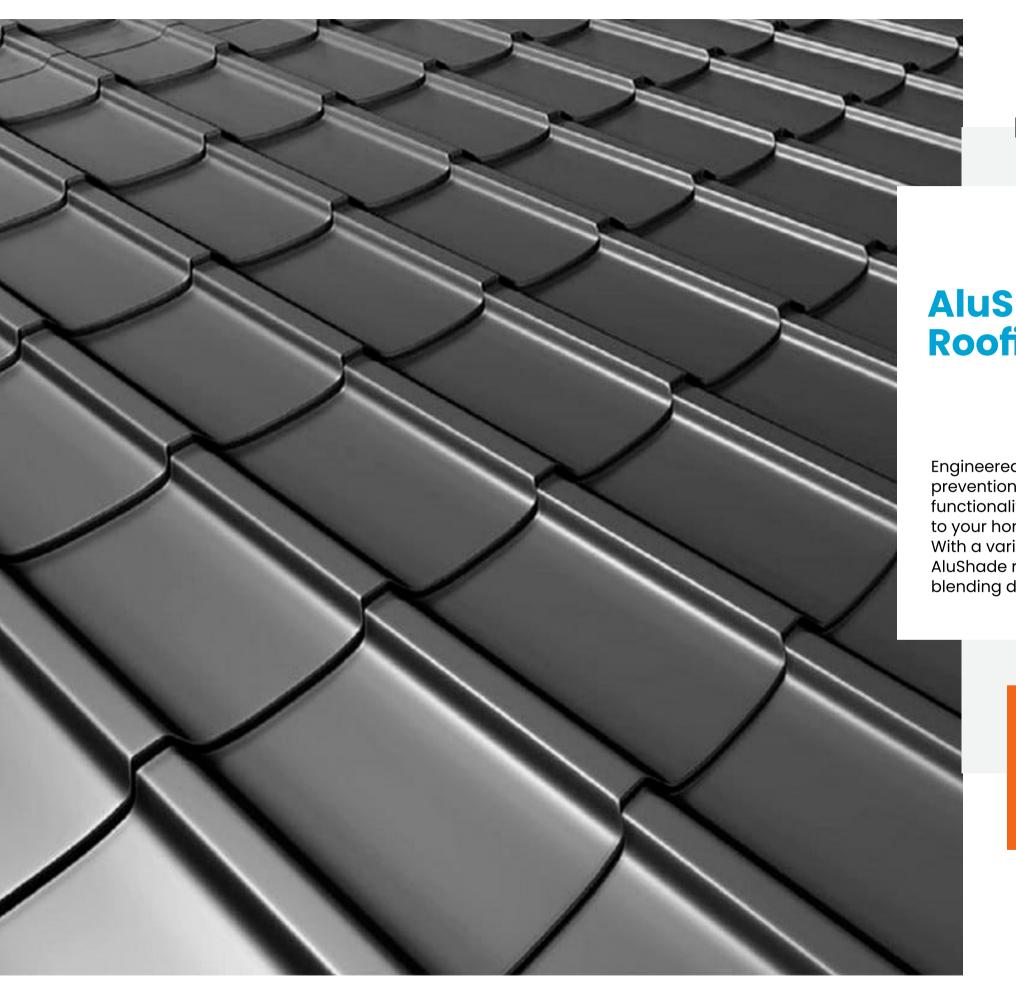
AluShade redefines roofing with cutting-edge aluminum solutions, utilizing high-grade alloys such as **Grade 3105 and Grade 3003/3004** for lightweight resilience and enduring strength.

With **over 100 options available**, AluShade transforms rooftops into canvases, seamlessly merging innovation and sophistication to create a personalized blend of endurance and elegance in architectural design.

GI vs Aluminium Roofing

Feature	PPGL/ PPGI	AluShade Roofing	
Green Metal	No	Yes	
Weight in comparison	Heavy	1/3 of Colour coated Sheets (PPGL/ PPGI)	
Life span	5-10 Years	Lifelong base metals warranty	
No of profile/ design options	10-15	100+	
Less load stress on building	No	Yes	
Rust proof for decades	No	Yes	
Resale value	Nil	Upto 70%	
Maintenance Requirements	Yes	No	





|||||

AluShade Residential Roofing Excellence

Elevating Homes

Engineered for heat resistance and leakage prevention, these exclusive profiles prioritize functionality while adding an aesthetic appeal to your home.

With a variety of captivating colors and textures, AluShade roofs redefine elegance, seamlessly blending durability with visual allure.

- Heat-Resistant Durability
- Rust & Leakage-Proof
- Functional Aesthetics
- Captivating Variety
- Paint protection warranty





Ш

Ideal for Industrial & Commercial Excellence

Unrivaled Strength

Specifically engineered to withstand the rigors of industrial & commercial challenges, AluShade's roofing systems ensure not only longevity but also exceptional resilience. Elevate your spaces with a roofing solution that goes beyond conventional standards, combining strength, reliability.

- Industrial & Commercial
- Resilience
- Engineered Endurance
- Beyond Standards Strength



Product Profile

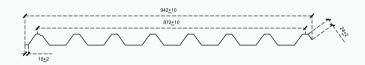


* The images shown are for illustration purpose only and the actual colours may vary slightly

AluShade, a wise selection for industrial and roofing applications. AluShade High Rib stands out as the perfect solution for factories, warehouses, and storage facilities. This profile ensures robust and enduring protection, particularly in challenging weather conditions.

- Sturdy and long-lasting
- Crafted from the superior 3105 grade aluminum alloy
- Resistant to corrosion
- Exhibits fire-resistant properties

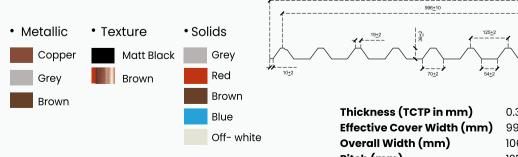
ALUSHADE High Rib



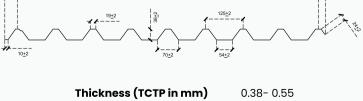
Thickness (TCTP in mm) 0.50- 0.91 Effective Cover Width (mm) 872 + 10 Overall Width (mm) 942 + 10Pitch (mm) 125 Trough Depth (mm) 38

Length Standard / Customised

Available color



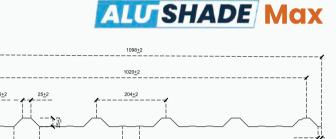
^{*} Any Colour customisation available on request.



996 + 10 1062 + 10 Pitch (mm) 125 + 2 Trough Depth (mm) 38 Length Standard / Customised



spaces.



Alushade specializes in commercial roofing

^{*} The images shown are for illustration purpose only and the actual colours may vary slightly




	S -22-	3118 32 18 31
/	1000	·

Thickness (TCTP in mm) 0.40- 0.91 Effective Cover Width (mm) 1000 + 2 Overall Width (mm) 1065 + 2Pitch (mm) 200 Trough Depth (mm) 30

Length Standard / Customised

Thickness (TCTP in mm) 0.40-0.91 1020 + 2 Effective Cover Width (mm) 1098 + 2 Overall Width (mm) Pitch (mm) 204+2 Trough Depth (mm) 25+2

Length Standard / Customised



Thickness (TCTP in mm) 0.40- 0.91 Effective Cover Width (mm) 1020 + 10 Overall Width (mm) 1097 + 10 255 + 2 Pitch (mm) 30 + 2Trough Depth (mm)

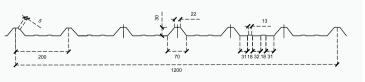
Standard / Customised Length

Available color



* Any Colour customisation available on request.

ALU SHADE Pro Max



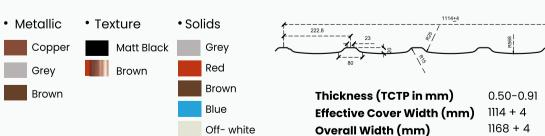
Thickness (TCTP in mm) 0.40-0.91 Effective Cover Width (mm) 1200 + 2 Overall Width (mm) 1262 + 2 200 Pitch (mm) Trough Depth (mm) 30

Standard / Customised

AluShade Residential: Stylish, durable roofing. Crafted from 3105 grade aluminum, it offers sleek protection with corrosion resistance and fireresistant properties. Elevate your home with AluShade - a smart and compact roofing choice.



Available color



Length

Thickness (TCTP in mm) 0.50-0.91 Effective Cover Width (mm) 1114 + 4 Overall Width (mm) 1168 + 4 Pitch (mm) 222.8 Trough Depth (mm) 20

ALUISHADE Lux Tile

Why Alushade?

Elevate Your Roofing Experience:

At AluShade, we take pride in being the epitome of unwavering strength, long-lasting durability, and unparalleled excellence. Our commitment is not just to deliver roofing solutions; it's about elevating your entire roofing



Proven Legacy:

With an extensive legacy in manufacturing and a constant pursuit of innovation, Alushade stands as a testament to reliability.



Ethical and Transparent:

Alushade is not just a manufacturer; we are committed to ethical and transparent business practices.



Versatile Manufacturing:

Alushade offers a range of thickness and width options, providing you with the flexibility to choose the perfect fit for your specific requirements.



Top-tier Quality:

When it comes to quality, Alushade sets the bar high. Your trust is our commitment to delivering excellence.



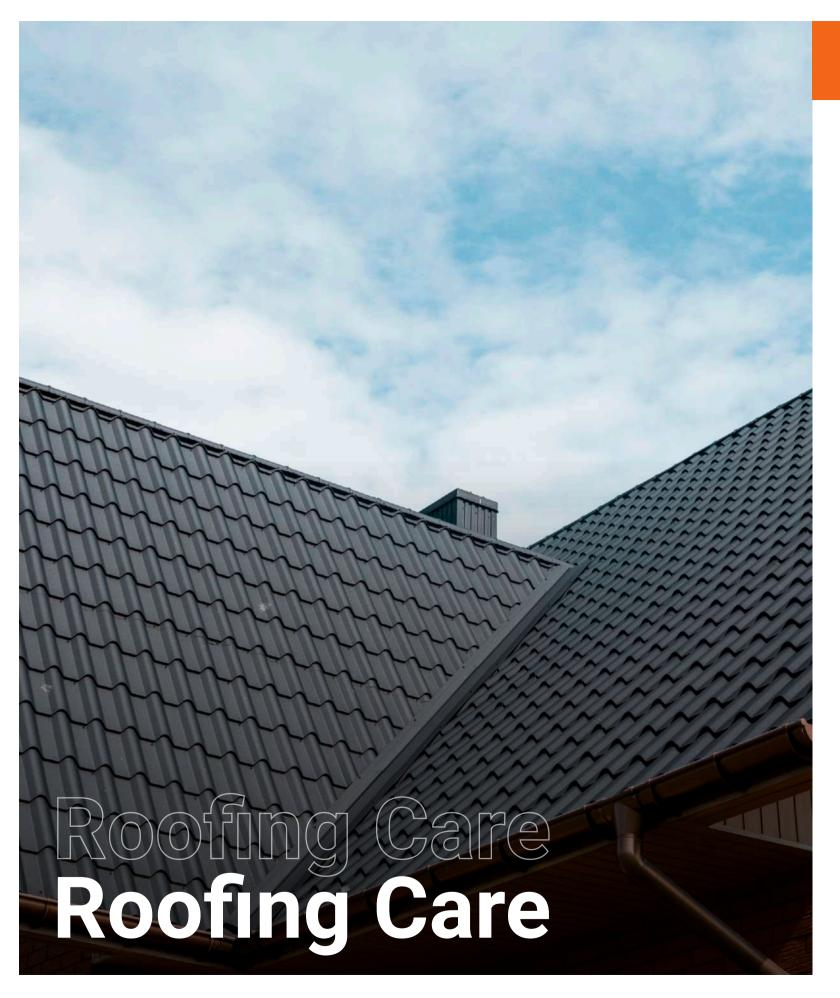
Reliable Brand:

Our roofing sheets are designed not only to withstand the test of time but also to provide consistent and reliable protection for your property. With our Life Long warranty certificate, your roof's life and looks are covered.



^{*} Any Colour customisation available on request.

⁸ft,10ft,12ft,14ft,16ft & 18 ft



Roofing Care Instructions

Do these:

- **Regular Inspections**: Conduct routine checks for damage and signs of wear.
- Clean Gutters: Ensure debris-free gutters to maintain proper drainage.
- **Trim Overhanging Branches:** Prevent potential damage from stormy weather by trimming nearby branches.
- Professional Maintenance: Schedule yearly professional inspections to identify and address issues.
- **Prompt Repairs:** Address minor issues promptly to prevent escalation.

Don'ts:

- Avoid High-Pressure Washing: High-pressure washing can damage shingles and protective coatings.
- Refrain from walking over roofing sheets: Avoid stepping on the ribs of the profile sheets to avoid dents & damages.
- **Don't Neglect Ventilation:** Neglecting ventilation can lead to mold growth and structural issues.
- Disregard Manufacturer Guidelines: Don't deviate from the manufacturer's guidelines for installation, maintenance, and repairs. Adhering to these guidelines ensures optimal performance and longevity.
- Avoid DIY Complex Repairs: Attempting complex repairs without professional guidance can worsen the problem.







Contact No: 0484-4148-168/736 Email ID: info@alushade.in Website: www.alushade.in

Address:

Mumbai - Plot No:63/1,2,3 Paiki, Wada Manor Road, Village/post:Varale, Tal. Wada, Palghar Dist, Maharashtra 421303

Ernakulam - S-26, 7th Floor, Centre A, Alapatt Heritage Building, MG Road North End, Ernakulam-682035, Ph: +91 9607907023

Delhi NCR- D-247/4A Procapitus Business Park, Sector 63, Noida, Uttar Pradesh, 201301, Ph: +91 9625939797